

WASTE MANAGEMENT & RESOURCE RECOVERY

CAPABILITY STATEMENT

DELTA GROUP IS ONE OF
THE LARGEST PROCESSORS
OF C&D WASTE STREAMS
IN AUSTRALIA & DIVERTS
MORE THAN 2M TONNES FROM
LANDFILL EACH YEAR.

WE ARE AT THE FOREFRONT OF 21ST CENTURY TREATMENTS & TECHNOLOGIES THAT REDUCE OUR RELIANCE ON FINITE VIRGIN CONSTRUCTION MATERIALS BY TURNING C&D WASTE STREAMS INTO HIGH QUALITY, HIGH VALUE & CUSTOM ENGINEERED BUILDING MATERIALS.

OUR DIVERSIFIED COMMERCIAL
CONTRACTING SERVICES INCORPORATE
SPECIALIST WASTE MANAGEMENT
AND RESOURCE RECOVERY SOLUTIONS,
INCLUDING COMMERCIAL SKIP BIN
HIRE, WASTE TRANSFER STATIONS,
CONCRETE RECYCLING & CONTRACT
CRUSHING, RECLAIMED ARCHITECTURAL
& FURNITURE GRADE TIMBER, AND
SCRAP STEEL RECYCLING.

WE HAVE THE SCALE AND SYSTEMS TO MOBILISE OUR PEOPLE AND PLANT TO MEET THE DEMANDS OF ANY PROJECT IN ANY LOCATION: METRO, REGIONAL, REMOTE OR MARINE.



1000 + EXPERIENCED & QUALIFIED STAFF



FLEET OF SPECIALIST PLANT & EQUIPMENT



640+
MILLION ANNUAL
TURNOVER







ACKNOWLEDGEMENT OF COUNTRY

DELTA GROUP ACKNOWLEDGES FIRST NATIONS AUSTRALIANS AS THE TRADITIONAL OWNERS OF THE LAND AND SEA UPON WHICH WE WORK. WE RECOGNISE THEIR LIVING CULTURAL AND NATURAL LANDSCAPES AND PAY OUR RESPECTS TO ELDERS PAST, PRESENT AND EMERGING.

WE STRIVE TO MAINTAIN A WORKPLACE THAT FOSTERS ACCEPTANCE AND RESPECT FOR DIVERSITY. A WORKPLACE FREE OF DISCRIMINATION, HARASSMENT AND VIOLENCE IN ANY FORM. WE RECOGNISE THAT SAMENESS IS A MYTH AND SEEK TO ACHIEVE EQUALITY THROUGHOUT OUR BUSINESS AND ALL RELATED ENTITIES.

NOTHING MATTERS MORE
TO US THAN SAFETY. IT
IS OUR MOST IMPORTANT
BUSINESS PRACTICE AND
WE DEMAND VISIBLE
LEADERSHIP AT EVERY
STAGE OF A PROJECT AND
FROM EVERYONE INVOLVED.

RIGHT FIRST TIME AND THE
BEHAVIOURS WE EMPHASISE ARE
BUILT UPON FIVE SAFETY ESSENTIALS.
THESE SAFETY ESSENTIALS ARE
INTEGRAL TO THE SAFE WORK
POLICIES, PROCEDURES, METHODS
AND PRACTICES THAT WE HAVE
DEVELOPED TO PROTECT OUR PEOPLE
AND OUR SUBCONTRACTORS FROM
SERIOUS HARM.

THINK

before you start

if you feel unsafe
INTERVENE
if you see an unsafe act
WEAR
the correct PPE

FOLLOW the rules



BEST PRACTICE SAFETY AWARD **2020**



VISION, MISSION & VALUES



OUR VISION IS TO SHAPE THE URBAN AND INDUSTRIAL LANDSCAPES OF TOMORROW.



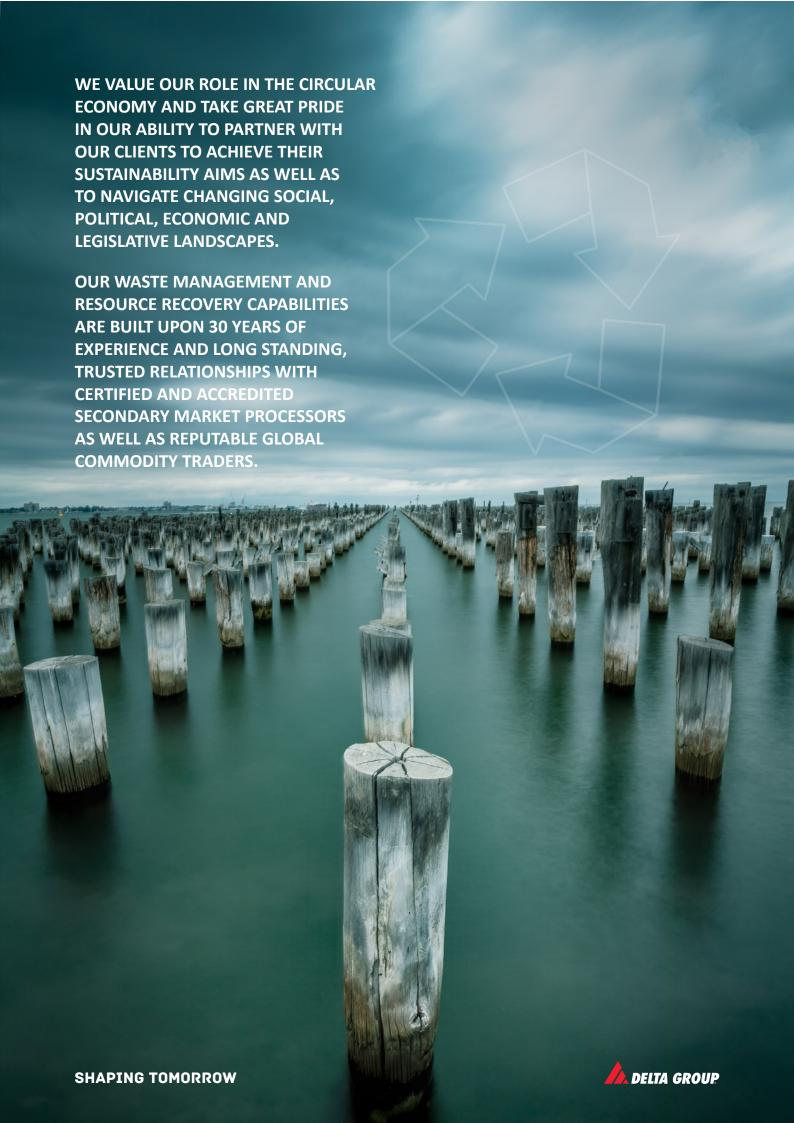
OUR MISSION IS TO UNDERSTAND THE PROJECT LIFECYCLE BETTER THAN ANY OTHER CONTRACTOR.

ABOVE & BEYOND

ABOVE & BEYOND IS OUR ETHOS. THE SUM OF ALL OUR PARTS. IT'S OUR WAY OF WORKING AND OUR MEASURE FOR SUCCESS, NO MATTER WHAT WE SET OUT TO DO OR ACCOMPLISH. IT'S HOW WE SHAPE TOMORROW, FOR OURSELVES AND OUR CLIENTS.

PEOPLE FIRST. THINK DIFFERENTLY. DETERMINED. DEPENDABLE.





SERVICE DELIVERY DRIVERS

OUR PEOPLE ARE WHAT SET US APART AND WHY OUR CLIENTS TRUST US TO DELIVER ON TIME, ON BUDGET AND WITHOUT INCIDENT. THEY DON'T JUST BENEFIT FROM EXCITING AND DIVERSE PROJECTS WITH BLUE CHIP CLIENTS, THEY BENEFIT FROM A CULTURE OF COLLABORATION AND INNOVATION THAT ALLOWS THEM TO MAKE THE MOST OF THEIR REMARKABLE SKILLS AND TALENT.

WE UNDERSTAND THE PROJECT LIFECYLE
BETTER THAN ANY OTHER CONTRACTOR OF OUR
TYPE IN THE WORLD TODAY AND OUR WASTE
MANAGEMENT SERVICES ARE NO DIFFERENT.

WE KNOW FIRST HAND WHICH SOLUTIONS WORK BEST IN A VARIETY OF SITE CONDITIONS AS WELL AS FOR SPECIFIC WORK PROGRAMMES.

FROM DEMOLITION AND HIGH RISE
CONSTRUCTION PROJECTS TO CIVIL
INFRASTRUCTURE AND RESIDENTIAL SUB
DIVISIONS, OUR EXPERT TEAM WILL CUSTOM
DESIGN WASTE MANAGEMENT AND RESOURCE
RECOVERY SOLUTIONS TO MEET SITE AND
PROJECT SPECIFIC REQUIREMENTS.



SERVICE DELIVERY DRIVERS

FINANCIAL CAPACITY

Consolidated group revenue in excess of \$640m per annum and a strong balance sheet reinforces our capacity to deploy capital in upgrading or expanding our fleet. We hold the relevant insurances and maintain the appropriate corporate licenses and individual competencies in accordance with \$474_M best practice risk management and corporate governance protocols.

\$618_M

\$640_M

FY19

FY20

FY21

SUSTAINABILITY REPORTING

We understand the Green Star accreditation and NABERS sustainability rating frameworks, together with the Australian Government's National Greenhouse & Energy Reporting scheme, including:

- + Comprehensive Waste Stream Tracking, Docketing, Tipping & Invoicing System
- + Standard & Customised Metrics [Corporate | Project Specific]
- + Independently Audited & Green Star Certified Waste Transfer Facilities
- + Local Council & EPA Approved/Licensed Waste **Disposal Facilities**
- + GPS Tracking & On Board Scale Systems [Vehicles & Bins]

CHAIN OF RESPONSIBILITY

Delta Group is accredited under the National Heavy Vehicle Accreditation Scheme (NHVAS) with NHVR and HVNL compliant policies, procedures and practices, including:

- + Safety, Fatigue, Mass Management & Speed
- + Risk Assessment Audits Internal & External
- + CoR Heavy Vehicles Management Plan
- + Transport Management Procedure
- + Hazard Report Forms
- + Site Risk Assessments inclusive of NHVR
- + Daily Pre Start Checklists
- + Daily Take 5s





RECLAIMED TIMBER

FOR MORE THAN 129 YEARS
THE WHELAN NAME HAS BEEN
SYNONYMOUS WITH BLUNT FORCE
DEMOLITION METHODS ACROSS
METROPOLITAN MELBOURNE. TODAY,
A MORE REFINED CHAPTER TO THE
WHELAN STORY HAS EMERGED.

Established in 2016 to capitalise on growing demand for timber products with unquestionable sustainability principles, Whelan the Warehouse is an integral part of Delta Group's recycling division and has built a strong reputation amongst Australia's leading builders, architects and interior designers for high quality, ethically sourced new and reclaimed timber.

Reclaimed timber is processed at the Whelan North Eden Mill on the South Coast of New South Wales and resold at our dedicated Port Melbourne retail and wholesale warehouse.

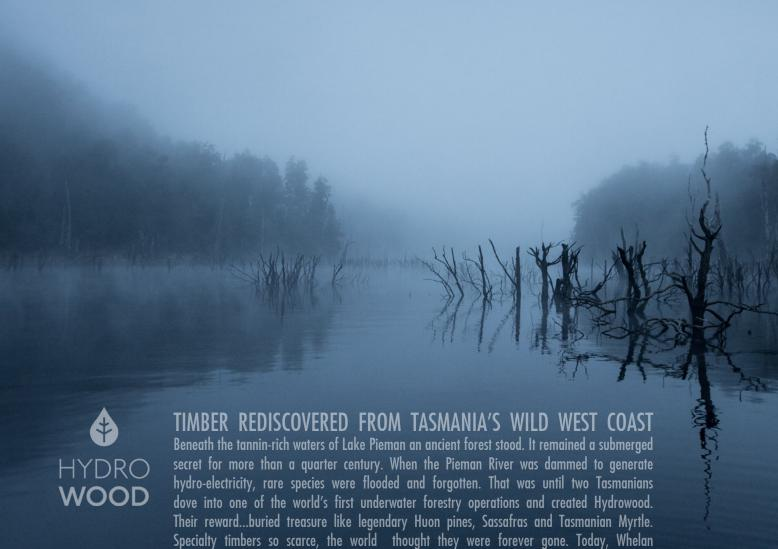
A team of qualified and experienced Joiners are on hand in our Port Melbourne warehouse to create contemporary interior and exterior finishes, furniture and fittings. From custom stair treads to custom fit outs; kitchen and bathroom benchtops to machining and drum sanding; indoor and outdoor furniture to joinery – their craftmanship has been applied across a range of commercial construction projects.

Salvaged timber that does not satisfy our strict quality standards and product specifications is chipped for mulch and used in our civil landscaping and regeneration projects.



CLADDINO, I LOUKINO & DECKINO

CUSTOM MACHINING



the Warehouse is the exclusive distributor of Hyrdowood timber in mainland Australia.

SHAPING TOMORROW

DELTA GROUP

WHERE OTHERS SAW MOUNTAINS OF LAND FILL; WE SAW THE ROADS, FOOTPATHS AND BUILDING MATERIALS OF THE FUTURE.

DELTA GROUP AND BORAL (AUSTRALIA)
LIMITED HAVE BEEN AT THE
FOREFRONT OF SUSTAINABILITY
DEVELOPMENTS AND INNOVATIONS
ACROSS THE AUSTRALIAN
CONSTRUCTION SECTOR SINCE 2000.
OUR GROUND BREAKING JOINT VENTURE
PARTNERSHIP HAS DIVERTED TENS OF
MILLIONS OF TONNES OF C&D WASTE FROM
LANDFILL THROUGH THE PRODUCTION
OF 21ST CENTURY BUILDING MATERIALS;
ENVIROCRETE AND ENVIROBASE.

DELTA-BORAL CONCRETE RECYCLING AND PROCESSING FACILITIES ARE LOCATED ACROSS SUBURBAN MELBOURNE IN SUNSHINE, LYSTERFIELD, WOLLERT, COLDSTREAM, WAURN PONDS AND DEER PARK. OUR FIXED PLANT CONCRETE RECYCLING FACILITIES ARE PURPOSE BUILT TO SERVICE THE DEMANDS OF CIVIL CONSTRUCTION AND INFRASTRUCTURE PROJECTS, WITH CAPACITY TO PRODUCE BETWEEN 30,000T – 60,000T PER MONTH AND TO SATISFY A RANGE OF PRODUCT QUALITY SPECIFICATIONS.



CONCRETE RECYCLING & ECO PRODUCTS

OUR COMPREHENSIVE ECO PRODUCT RANGE ALLOWS US TO TAILOR SITE OR PROJECT SPECIFIC SOLUTIONS AS WELL AS TO SUPPORT OUR CLIENTS AS THEY STRIVE TO ACHIEVE THEIR SUSTAINABILITY AIMS AND STRENGTHEN THEIR SOCIAL LICENCE TO OPERATE.

Delta Group produces VicRoads registered rock mixes and crushed concrete mixes and satisfies the rigorous criteria to comply with all specifications in accordance with the VicRoads Code of Practice.



Independent NATA Accredited laboratories analyse and certify all finished products to satisfy client specific QA requirements as well as to ensure VicRoads specified requirements are met.



ENVIROCRETE

Conforms to VicRoads Specifications 820 | 821

APPLICATION:

Road base and sub-base material, hard stand areas, backfill, bedding material.

COMPOSITION:

- + Concrete, Brick, Mixed Concrete & Brick
- + 20mm Crushed Concrete Class 2, 3, & 4
- + Wet Mix (up to 12.5%)
- + Cement Treated (up to 6%)



ENVIROBASE

Conforms to VicRoads Specifications 820 | 821

APPLICATION:

Sub-base material, pavements, backfill, woffle pods, bedding material.

COMPOSITION:

- + Concrete, Brick, Mixed Concrete & Brick
- + 20mm Crushed Concrete Class 2, 3, & 4
- + Wet Mix (up to 12.5%)
- + Cement Treated (up to 6%)





CRUSHED CONCRETE

CLASS 2, 3 & 4

Conforms to VicRoads Specifications 820 | 821
Onsite NATA Laboratory & Independent Testing

APPLICATION:

Road base and sub-base material, hard stand areas, backfill, bedding material.

COMPOSITION:

- + Concrete, Brick, Mixed Concrete & Brick
- + 20mm Crushed Concrete Class 2, 3, & 4
- + Wet Mix (up to 12.5%)
- + Cement Treated (up to 6%)



HIGH SPEC AGGREGATES

Conforms to VicRoads Specifications 820 | 821
Onsite NATA Laboratory & Independent Testing

APPLICATION:

General concrete aggregate, landscaping, retaining walls, backfill (medium) pipes, drainage and filter.

COMPOSITION:

- + Recycled Brick & Concrete
- + Screened Single & Graded Ashpalt & Soft Rock
- + Concrete, Sealing & Drainage (To Specification)
- 20/14/10/7mm
- Dust



DUST & RUBBLES

Conforms to VicRoads Specifications 812

Onsite NATA Laboratory & Independent Testing

APPLICATION:

General fill purposes as well as Drainage, Filters, Gabion Fill, Haul Roads & Access Tracks.

COMPOSITION:

- + Recycled Brick, Mixed Brick & Concrete, VENM & ENM
- + 80mm Minus Excavation Rubble
- + 20/40mm Minus Crushed Rock (To Specification)
 - Class 2, 3 & 4
- Wet Mix (up to 12.5%)
- Cement Treated (up to 6%)








COMMERCIAL SKIP BIN HIRE

OUR COMMERCIAL WASTE MANAGEMENT SOLUTIONS ARE DESIGNED FOR CONSTRUCTION INDUSTRY PROFESSIONALS, BY CONSTRUCTION INDUSTRY PROFESSIONALS AND OUR CUSTOMISED BATCH PROCESSING AND COLLECTION SERVICES COORDINATE THE MOVEMENT OF EPA LICENSED WASTE TRANSPORT OPERATIONS.

MARREL SKIPS

Ideal for small-medium size commercial projects and sites with space or access restrictions. Strict weight/capacity limits and waste type restrictions apply.



2 MARREL

L: 1.8m W: 1.2m H: 0.82m

- + 1 tonne capacity
- + Crane rated
- + Crack tested
- + Tailgate access

4 MARREL

L: 3.2m W: 1.2m H: 0.82m

- + 2 tonne capacity
- + Crane rated
- + Crack tested
- + Tailgate access

6 MARREL

L: 3.59m W: 1.2m H: 1.13m

- + 3 tonne capacity
- + Crane rated
- + Crack tested
- + Tailgate access

HOOK SKIPS

Ideal for medium-large size commercial projects and heavy industrial sites. Strict weight/capacity limits and waste type restrictions apply.



6 HOOK

L: 4m W: 1.98m H: 0.82m

- + 10 tonne capacity
- + Crane rated
- + Crack tested
- + Tailgate access

9 HOOK

L: 4.1m W: 2.4m H: 0.95m

- + 10 tonne capacity
- + Crane rated
- + Crack tested
- + Tailgate access

12 HOOK

L: 4.6m W: 2.4m H: 1.12m

- + 10 tonne capacity
- + Crane rated
- + Crack tested
- + Tailgate access

15 HOOK

L: 4.6m W: 2.4m H: 1.56m

- + 10 tonne capacity
- + Crane rated
- + Crack tested
- + Tailgate access

20 HOOK

L: 6.2m W: 2.4m H: 1.8m

- + 10 tonne capacity
- + Crane rated
- + Crack tested
- + Tailgate access



SITE, FRONT & REAR LIFT BINS

FRONT LIFT

1.5m | 150kg maximum

L: 1m W: 1.5m H: 1m

3m | 280kg maximum

L: 1.5m W: 1.8m H: 1.2m



REAR LIFT

240 Litre | 50kg maximum

L: 0.73m W: 0.55m H: 1.06m

660 Litre | 80kg maximum


L: 1.26m W: 0.55m H: 1.2m



SITE | SAND BINS

0.8m3 & 1.5m3

- + Crane rated
- + Crack tested
- + Forklift suitable
- + Safe Working Loads Apply



ISUZU FVZ 260-300 8T MARREL TRUCKS

- + Maximum Safe Working Load 6t
- + Height Clearance Unload: 4.6m
- + Height Clearance Loaded: 2.3m
- + Length 8.4m | Width 2.5m
- + Onboard Weight Scales

ISUZU FVZ 260-300 & SCANIA P360 HOOK TRUCKS

- + Maximum Safe Working Load 10t
- + Height Clearance Unload: 5m
- + Height Clearance Loaded: 3m
- + Length 11.2m | Width 2.4m
- + Onboard Weight Scales

CUSTOM BUILT FRONT & REAR LIFT BIN TRUCKS:

- + Height Clearance Unload: 4.5m
- + Height Clearance Loaded: 3.7m
- + Length 11.2m | Width 2.4m







WASTE TRANSFER

WE SEPARATE MIXED C&D WASTE AT GREEN STAR CERTIFIED WASTE TRANSFER STATIONS CLOSE TO CBD PROJECT SITES AND ADJACENT TO MAJOR ARTERIAL ROAD NETWORKS.

Once separated, C&D waste is classified and removed to approved landfill and/or cleanfill sites, as well as to experienced and qualified secondary market processors in metropolitan and suburban locations, including (but not limited to):

- + Concrete, Bricks, Asphalt & Dirt
- + Paper, Cardboard & (Soft) Plastics
- + Steel
- + Timber
- + Rubber, Plasterboard & PVC Wiring

All Delta Group Waste Transfer Stations feature certified weighbridges and maintain fully auditable accounts of incoming and outgoing waste streams. With a diversion rate of between 90-100%, we employ a comprehensive waste docketing system, including records and reports to track all materials received, sorted and processed (including rejected loads).

SCRAP STEEL RECYCLING

DELTA GROUP HAVE THE CAPACITY TO SEPARATE AND PROCESS HUNDREDS OF THOUSANDS OF TONNES OF SCRAP STEEL EACH YEAR.

Our long standing relationships with secondary market processors and global commodity traders offer our clients highly competitive rebates.

- + Ferrous Scrap
- + Non Ferrous Scrap
- + TFC, PFC and UB Waste Materials





GROUP HISTORY & MILESTONES

INAUGURAL PROJECT: YALLOURN NORTH, LATROBE VALLEY VICTORIA

1981: DELTA DEMOLITION ESTABLISHED

1985: DELTA CIVIL ESTABLISHED 1988: DELTA PTY LTD REGISTERED

DELTA RECYCLING ESTABLISHED

1989: DELTA NSW OFFICES OPENED



1991: MELBOURNE CRICKET GROUND DEMOLITION (STAGE 1)

1992: AUSTRALIA'S TALLEST DEMOLITION - LEGAL & GENERAL BUILIDING, SYDNEY

1995: CROWN CASINO EARLY WORKS

2001: WHELAN THE WRECKER RE-ESTABLISHED

DELTA RECYCLING SUNSHINE YARD OPENED

2002: DELTA ACT OFFICES OPENED

2003: MELBOURNE CRICKET GROUND DEMOLITION (STAGE 2)

2004: DELTA WA OFFICES OPENED 2005: DELTA RENT ESTABLISHED

2007: DELTA QUEENSLAND OFFICES OPENED



2010: CMA CONTRACTING ACQUISITION 2013: DELTA KARRATHA OFFICES OPENED

2015: DELTA MALLARD CONTRACTING ESTABLISHED

2016: DELTA RECYCLING TIMBER YARD ESTABLISHED (WHELAN THE WAREHOUSE)

2018: SYDNEY METRO CITY & SOUTHWEST EARLY WORKS PROJECT

GRANGE ENVIRONMENTAL SERVICES ESTABLISHED

DELTA SA OFFICES OPENED

2019: HAZELWOOD POWER STATION DEMOLITION PROJECT



2020: CROSS RIVER RAIL PROJECT, BRISBANE

RIO TINTO PENINSULA PALMS PROJECT, THE PILBARA

DARWIN OFFICES OPENED

2021: PORT PIRIE OFFICES OPENED GEELONG OFFICES OPENED

EASTERN PLANT HIRE ACQUISITION WIDI NGURAWA ESTABLISHED **ILLAWARRA OFFICES OPENED**









KEY PERSONNEL

DOMINIC SANTULLO

GM Recycling & Logistics 577 Plummer Street Port Melbourne VIC 3207 m. +61 403 249 725

e. dominics@deltagroup.com.au

JAMES GEORGIOU

Project Manager 577 Plummer Street Port Melbourne VIC 3207 m. +61 413 718 043

e. james.georgiou@deltagroup.com.au

RAM OSMAN

Key Account Manager 577 Plummer Street Port Melbourne VIC 3207 m. +61 436 400 494

e. ram.osman@deltagroup.com.au

MELBOURNE | HEAD OFFICE

577 Plummer Street Port Melbourne VIC 3207 p. +61 3 9646 8277 e. delta@deltagroup.com.au

GEELONG

2/131 Ryrie Street Geelong VIC 3220 p. +61 3 9646 8277 e. delta@deltagroup.com.au

LATROBE VALLEY

Brodribb Road Morwell VIC 3840 p. +61 3 9646 8277 e. delta@deltagroup.com.au

SYDNEY

83 Bourke Road Alexandria NSW 2015 p. +61 2 8339 0588 e. deltansw@deltagroup.com.au

HUNTER VALLEY

Hart Road Loxford NSW 2327 p. +61 2 8339 0588 e. deltansw@deltagroup.com.au

ILLAWARRA

Unit 16, 6 Bellambi Lane Bellambi NSW 2518 p. +61 2 8339 0588

e. deltansw@deltagroup.com.au

BRISBANE

Suite 1, Level 3, 33 Remora Road Hamilton QLD 4007 p. +61 7 3268 5395 e. deltaqld@deltagroup.com.au

PERTH

Unit 1, 32 Ledgar Road Balcatta WA 6021 p. +61 8 9240 6200 e. deltawa@deltagroup.com.au

KARRATHA

Lot 2891 Pemberton Way Karratha WA 6714 p. +61 8 9240 6200

e. deltawa@deltagroup.com.au

ADELAIDE

33-43 Port Road Thebarton SA 5031 p. +61 8 8351 3620 e. deltasa@deltagroup.com.au

PORT PIRIE

88A Solomontown Road Solomontown SA 5540 p. +61 8 8351 3620 e. deltasa@deltagroup.com.au

CANBERRA

15 Geelong Street Fyshwick ACT 2609 p. +61 2 6239 3411 e. deltaact@deltagroup.com.au

DARWIN

16/19 Smith Street Mall Darwin NT 0800 p. +61 8963 5746 e. deltant@deltagroup.com.au







DELTAGROUP.COM.AU